STRAIGHTAWAY 50

TECHNICAL DATA (Fitting Instructions) Coburn Sliding Systems Limited, Unit 1, Cardinal West, Cardinal Way, Godmanchester PE29 2XN Tel: +44 (0)20 8545 6680 Fax: +44 (0)20 8545 6720 , E-mail: sales@coburn.co.uk www.coburn.co.uk

20mm

MAXIMUM DOOR WEIGHT 50kg MAXIMUM DOOR HEIGHT 2100mm

DOOR THICKNESS

TRACK LENGTH AND BRACKET SPACING

Track supplied in standard length 1800mm and 2400mm.

1-005/8 brackets are supplied in packs of 5 or 8 complete with all screws.

Aluminium channel (sold separately) 43-2 is supplied in 1800mm, 2100mm, and 2400mm.

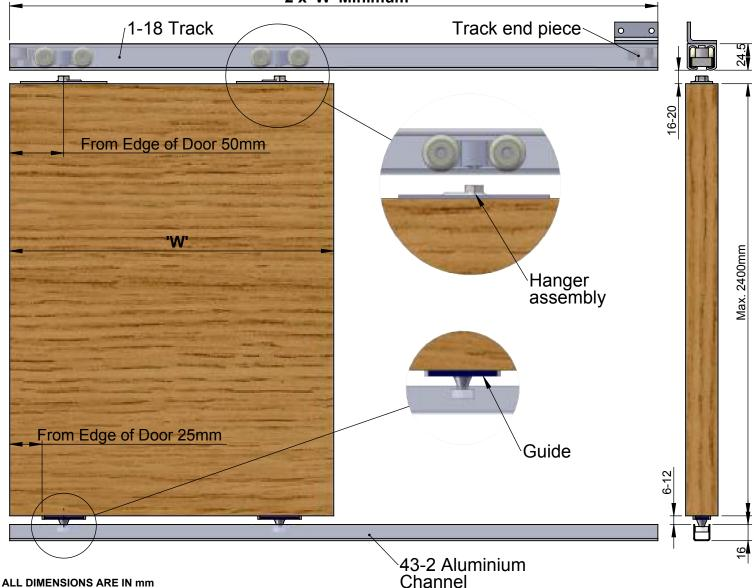
Alternative steel channel (sold separately) 42-1 is supplied in 1800mm, 2100mm, and 2400mm.

TRACKSET COMPONENTS	
01824	
Hanger Pack 01050	1
Bracket Pack 1-005, 1-008	1
Aluminium Track 11824	1

Note: Hanger Pack includes 2 hangers with nylon wheels and integral ball bearings, 1 pair of track end pieces, door guide, spanner and fitting instructions.

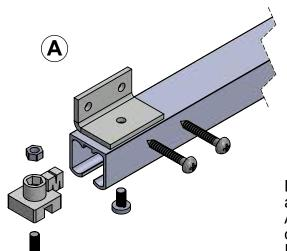
COMPONENTS SUPPLIED SEPARATELY

42-1 Steel Channel

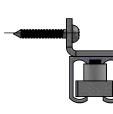


2 x 'W' Minimum





37

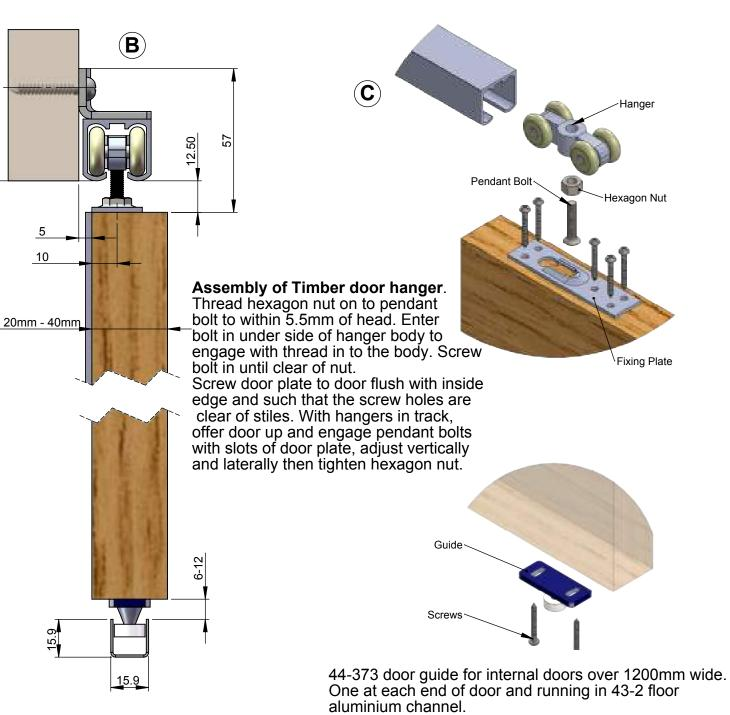




Drill Ø5.5 holes along the centre line of the track at approximately 600 to 900 centres.

Assemble brackets to track as shown in 'A' before fixing onto wall.

Insert hangers with pendant bolts into track (see 'B' or 'C') followed by assembly of the track end piece.



CAUTION: Do not wind the Pendant Bolt all the way past the top of the Hanger, as this will stop the system from working properly